RAILROAD COMMISSION OF TEXAS

CHRISTI CRADDICK, *CHAIRMAN* WAYNE CHRISTIAN, *COMMISSIONER* JIM WRIGHT, *COMMISSIONER*

INTERNAL OIL AND GAS DIVISION Clay Woodul Assistant Director, Field Operations

M E M O R A N D U M

May 20, 2024

MEMORANDUM TO:	Chairman Christi Craddick Commissioner Wayne Christian Commissioner Jim Wright
FROM:	Clay Woodul Assistant Director, Oil and Gas Division Field Operations
SUBJECT:	Field Operations Section Monthly Report of State Managed Well Plugging Activities April 2024, FY 2024

Attached is the monthly report titled "State Managed Well Plugging Activities" for the Field Operations Section of the Oil and Gas Division. This report contains the following:

- 1. Monthly and cumulative performance measure summaries of the state managed well plugging activities of this Section.
- 2. Summary graphs of wells plugged, cost of wells plugged, number of salvage operations, and salvage proceeds.

The information contained in this report includes only those wells that have been physically plugged, invoiced by the plugging contractor, and approved for payment by Field Operations. Plugging operations are tracked daily to monitor the progress in meeting the FY 2024 goal of plugging 1,800 wells. As of April 30, 2024, a total of 840 wells have been physically plugged, though not all of them have yet been invoiced and approved for payment.

KCW Attachments

for Keith May

Assistant Director, Oil and Gas Division Field Operations

cc: (via email) Wei Wang, Executive Director Danny Sorrells, Director, Oil & Gas Division Megan Neal, Director, Office of General Counsel-Enforcement Paul Delaney, Internal Auditor R.J. DeSilva, Director Communications Jarred Shaffer, Office of the Governor District Directors

RAILROAD COMMISSION OF TEXAS Oil and Gas Division Field Operations Section Monthly State Managed Plugging Activities April 2024

		-
Outcome Measure: Percentage of Known Plugging/Orphaned Wells).	Orphaned	Wells Plugged with the Use of State Funds (State Managed
April	1.07 %	
Fiscal Year-to-date	8.78 %	
Performance Measure Goal	20.0 %	
Output Measure: Number of Orphaned Wel	ls Plugged	with the Use of State Funds.
April	93	
Fiscal Year-to-date	760	
Performance Measure Goal	2,000	
Output Measure: Total Aggregate Plugging	Depth of W	Vells Plugged with the Use of State Funds.
April	143,104	
Fiscal Year-to-date	1,670,237	
Performance Measure Goal	4,000,000	
Efficiency Measure: Average Number of Da	ivs to comp	lete a State Managed Well Plugging. From Contract Award Date
April	16.5	
Fiscal Year-to-date	34.2	
Performance Measure Goal	50	
Explanatory Measure: Number of Orphaned April	l Wells App 294	proved for Plugging with the Use of State Funds.
Fiscal Year-to-date	1,455	
Performance Measure Goal	2,000	
Fundamentaria Managera Number of Victoria		alla in Nan annulling an uith tha Canadiaire in 2 Dhuasing Dula
	-	ells in Non-compliance with the Commission's Plugging Rule.
April Performance Measure Goal	8,660	
Performance Measure Goal	7,500	
Explanatory Measure: Number of Wells Plu		
April	712	
Fiscal Year-to-date	5,102	
Performance Measure Goal	6,000	
Explanatory measure: Percentage of Active	Well Opera	ators Who Have More Than 25% of Their Wells Inactive.
April	47.6 %	
Performance Measure Goal	48.0 %	
Explanatory measure: Numbered shut-in/ina	active wells	
April	149,151	
Performance Measure Goal	146,000	
	·	

RAILROAD COMMISSION OF TEXAS Oil Field Cleanup

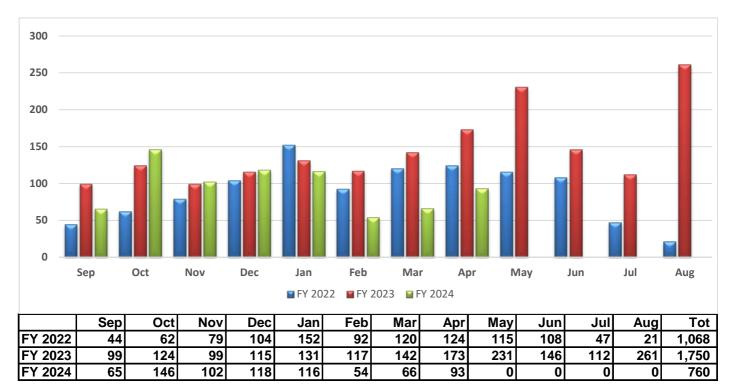
Monthly State-Funded Plugging, Pollution Abatement and Salvage Activities **Commissioners Report** 04/01/2024 to 04/30/2024

State-Funded Plugging Activities	
Number of wells approved for plugging this month	
Estimated cost of approvals	
Number of wells approved for this fiscal year	
Number of approved wells remaining to plug	
Estimated cost to plug remaining approvals	
Number of pluggings completed this month	
Total cost to plug wells completed this month	
Number of pluggings completed this fiscal year	
Cost of pluggings completed this fiscal year	
Pollution Abatement Activities	
Number of pollution abatements approved this month	
Estimated cost of approvals	
Number of pollution abatements approved for this fiscal year	
Number of pollution abatements remaining	
Estimated cost to pollution abatements remaining	
Number of pollution abatements completed this month	
Total cost of pollution abatements completed this month	
Number of pollution abatements completed this fiscal year	
Cost of pollution abatements completed this fiscal year	
C. 1	
Salvage Activities	
Number of salvage activities completed this month	
Total proceeeds received this month	
Number of salvage activities completed this fiscal year	

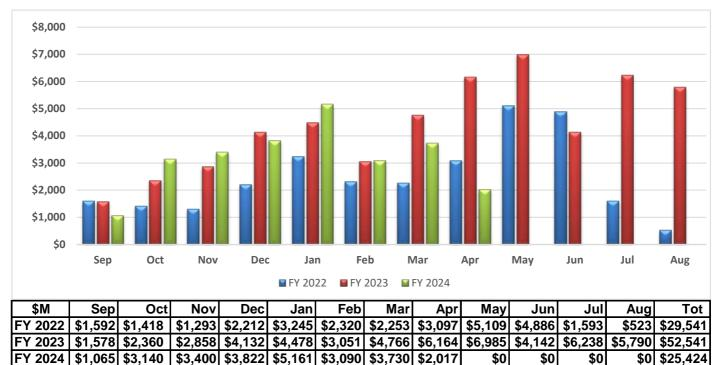
Total proceeds received this year

\$ 1,222,712.75

State Managed Well Plugging Program **Monthly Wells Plugged** April 2024

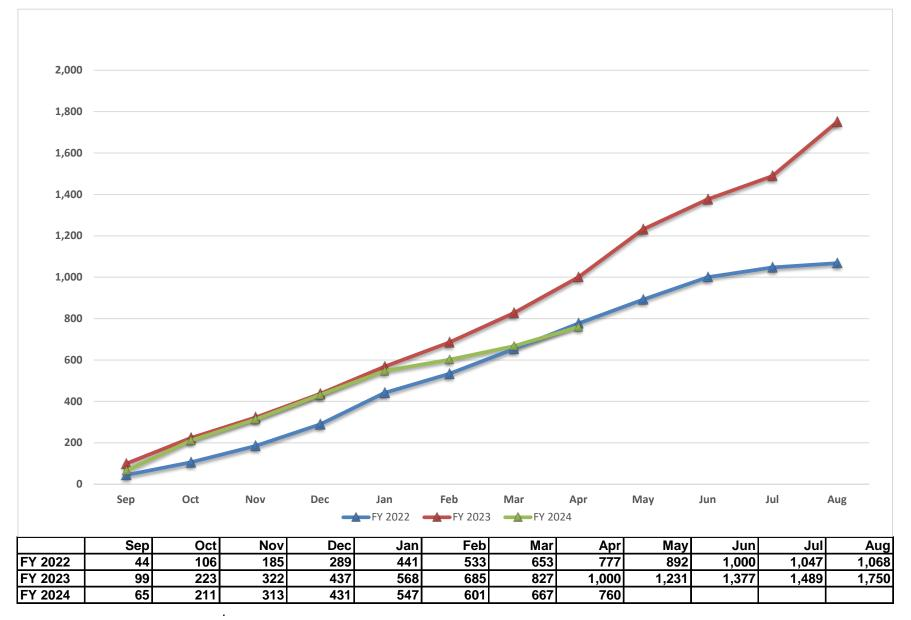


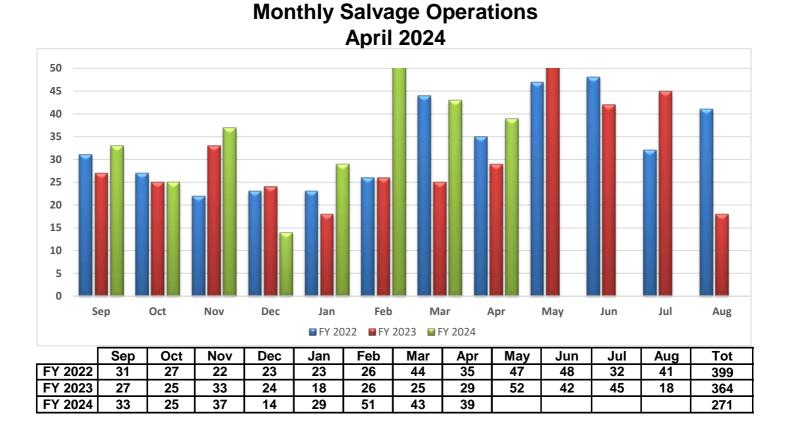




\$0

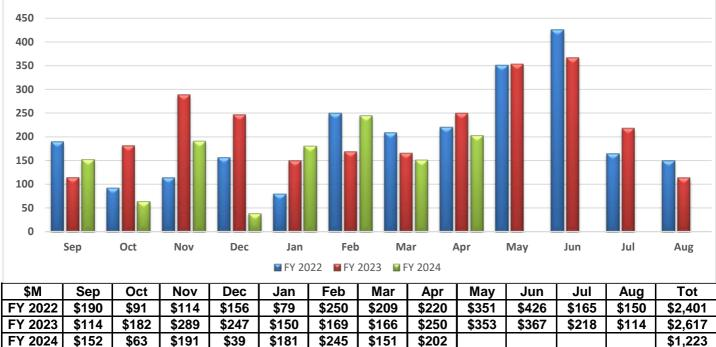
State Managed Well Plugging Program Cumulative Wells Plugged April 2024





State Managed Well Plugging Program





Page 5

State Managed Well Plugging Program Cumulative Salvage Proceeds April 2024

